







Artemis 2 - Recessed LED Downlight. Artemis 2 features SENSO-designed reflectors and a wide range of color temperatures in a high performance yet efficient and compact package. As part of the Artemis family of downlights, it's easy to get a cohesive design regardless of fixture size or style.

Ordering Code

Fixture	AR2D								
	1	2	3	4	5	6	7	8	9
Driver		AR2D							
	1	2	3	4	5	6	7	8	

Product Specifications

SAMPLE: Fixture AR2D - FL - A90 - 615 - 25 - 07 - DL - 02 - 08 | Driver 910 - AR2D - FL - STD - 120 - A90 - 07 - 08

2 - Trim	3 - LED		4 - Optic	5 - CCT	6 - Lumen		7 - Accessory	8 - Trim Color
FL · Flanged TL · Trimless		Accuracy	615 · 15° 630 · 30° 645 · 45° 660 · 60° Smooth 630S · 30°	25 · 2500K 27 · 2700K 30 · 3000K 35 · 3500K 40 · 4000K 65 · 6500K	15 · 1500 (16.6)	V) I	DL · Diffusing Lens	01 · White 02 · Black 08 · Silver XX · Custom
1 - Housing St	tyle	2 - Model	3 - Trim	4 - Driver		Dim Level		Dim Leve
920 · IC Housin	ıg* ^{2/7}	Same as Fixture	Same as Fixture	LCS · C DIM · F Eldolc · E	o - 10 Volt Protocol Phase* ^{3/4} EldoLED 0 - 10 Volt* ⁴	N/A 1% 1% 0.1% 0.1%	LUTES - Hilume E LUT2W - 2 Wire fo DMX - SENSO* EMG - Emerger CSMB - Casambi	r phase*3 1%
LED	7 - Lume	en	8 - Baffle Cold	or* ⁶				
Same as Fixture Same as Fixture		*2 Cannot exceed *3 Not available in		t exceed 1500lm ailable in 277V e mounted driver	Quanti	ty :		
	## Flanged TL · Flanged TL · Trimless 1 - Housing St ## 910 · Remote* ## 915 · New Cons ## 920 · IC Housin ## 930 · Chicago F	## ## ## ## ## ## ## ## ## ## ## ## ##	### ### ##############################	FL · Flanged A90 · 93 + CRI Faceted 7L · Trimless 615 · 15° 630 · 30° 645 · 45° 640 · 60° 8mooth 630S · 30° 645S · 45° 1 - Housing Style 2 - Model 3 - Trim 910 · Remote** Same as Fixture 920 · IC Housing** Fixture Fixture 920 · IC Housing** Fixture 8 - Baffle Colo	### Fixed Package ### Faceted ### Facete	FL - Flanged A90 - 93 + CRI Accuracy Faceted 25 - 2500K 10 - 1000 (10.6k	## FL · Flanged TL · Trimless ## A90 · 93 + CRI Accuracy ## Accura	FL - Flanged A90 - 93 + CRI Accuracy Faceted 25 - 2500K 27 - 2700K 10 - 1000 (10.6W) DL - Diffusing Lens H0 - Honeycomb H0 - H0

ARTEMIS 2

RECESSED LED DOWNLIGHT



Light Engine

Output: up to 2000lm

High Efficacy: up to 96lumen/Watt

Color Options (CCT): 2500K, 2700K, 3000K, 3500K, 4000K or 6500K

Color Consistency: Range within a 3-MacAdam Ellipse

Color rendering (CRI): 93+ CRI & 50+ R9 Value

Driver

Dimming: 1% dimming standard with 0.1% option

Ripple: Industry leading Low ripple

Efficiency: Power Factor > 0.9

> Efficiency over 85% Class 2 output for safety

Small Footprint allows retrofit installations Installation:

Lumen Option	700lm	1000lm	1500lm	2000lm
Fixture Wattage	7.4W	10.6W	16.6W	25.2W
Delivered Lumen	714lm	944lm	1465lm	2160lm

Accessories **Diffusing Lens** Honeycomb Mesh

Installation

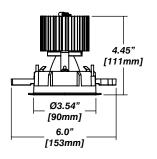
- For new and retrofit installations
- · Easy installation with spring loaded tabs
- Simple connection between fixture and driver via quick connect

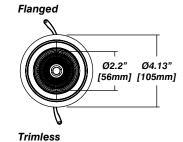
Construction / Finish

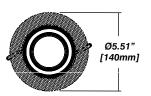
- Satin powder coated finish
- · Custom finishes are available
- Cast Aluminum Trim
- Rated for damp locations
- Made in Canada

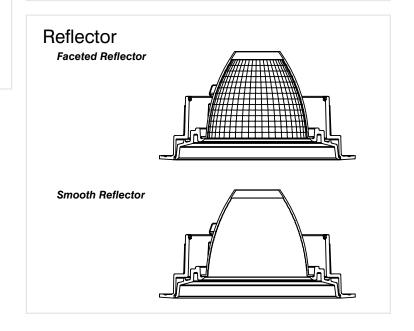
Dimensions









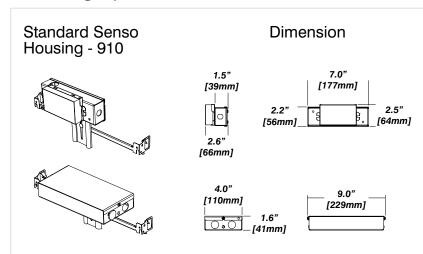


RTEMIS 2

RECESSED LED DOWNLIGHT



Housing Options



Included

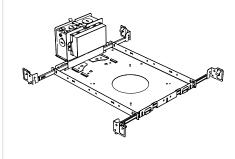
Unless specified otherwise, this is provided as standard

Driver with enclosure .

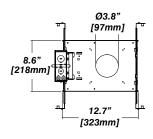
- Galvanized steel enclosure
- Installation Laying on top of cieling

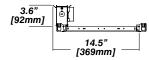
Remote from fixture Hanger bar and mount included

New Construction - 915



Dimension





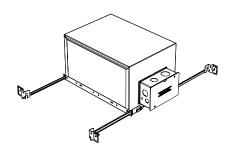
Included

Plaster Frame Galvanized steel construction with cut-out

Length: from 14-3/16" to 26" Bar hanger

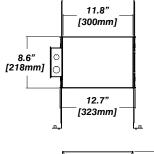
Outlet Box Included (910 included with trimless)

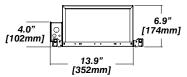
IC Housing - 920





Dimension





Included

IC Housing Galvanized steel construction

Airtight

Includes gasketed junction box

Plaster Frame Galvanized steel construction

Bar hanger Length: from 14-3/16" to 26"

Note: use only with LED modules up to 1500lm



