# ASTERIA 2

### RECESSED ADJUSTABLE LED DOWNLIGHT











Asteria 2 - Recessed Adjustable LED downlight. The Asteria 2 gives you 360° of adjustment at a 40° angle. This new design allows you to choose your positioning and then lock the fixture in place. As a completely adjustable fixture, Asteria 2 is a great choice for unique designs where proper placement is critical.

## **Ordering Code**

Fixture	802					
	1	2	3	4	5	6
Driver		802				
	1	2	3	4	5	6

## **Product Specifications**

SAMPLE: Fixture 802 - A90 - 618 - 27 - 07 - 01 | Driver 910 - 802 - STD - 120 - A90 - 07

1 - Model	2 - CRI/LED	3 - Reflector	4 - CCT	5 - Lum	en	6 - Finis	h 1-	Housing Style
<b>802</b> · Asteria 2	<b>A90 ⋅</b> 93+ CRI Accuracy	618 · 18° 630 · 30° 645 · 45° 660 · 60°	25 · 2500K 27 · 2700K 30 · 3000K 35 · 3500K 40 · 4000K 65 · 6500K	07 · 700 10 · 100 13 · 130 20 · 200 30 · 300	0 (10.2W) 0 (14W) 0 (24W)	01 · Whi 02 · Blac 08 · Silve XX · Cus	er <b>91</b>	<ul><li>0 · Remote</li><li>5 · New Construction</li></ul>
2 - Model	3 - Driver	Dim Level		Dim Level	4 - Line \	/oltage	5 - LED	6 - Lumen
<b>802</b> • Asteria 2	STD · Non Dimming  LCS · 0 - 10 Volt Protocol  DIM · Phase*  ELDOLC · EldoLED 0 - 10 Volt*2  DALI · Dali Protocol*2	1%       LUT2W         1%       DMX         0.1%       EMG	<ul> <li>Hilume Ecodigital*2</li> <li>2 Wire for phase*1/2</li> <li>SENSO*2</li> <li>Emergency Driver*2/4</li> <li>Casambi Wireless C</li> </ul>		<b>120</b> · 120 <b>277</b> · 277 <b>347</b> · 347	7V	Same as Fixture	Same as Fixture

*1	120V	only









<sup>\*2</sup> Requires 910 - Remote

<sup>\*3</sup> Specified separately

<sup>\*4</sup> Second driver required

<sup>\*5</sup> Not available with ELDO, Lutron or DMX

# ASIERIA 2

#### RECESSED ADJUSTABLE LED DOWNLIGHT

# sensc

#### Installation

- For new and retrofit installations
- Holds in place with three friction fit spring clips
- Simple connection between fixture and driver via quick connect
- 0° to 30° adjustable tilt angle with 360° rotation

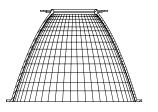
#### Construction / Finish

- Custom finishes are available
- · Cast aluminum trim
- Rated for damp location
- Made in Canada

#### Reflector

#### **Faceted Reflector**

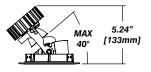
Senso metal spun reflectors for function, low glare and efficiency



#### **Dimensions**









#### **Photometrics**

Senso's in-house photometric testing ensures that our lighting design can match your needs precisely. Our Goniophotometer and testing lab produces on-demand photometry files based on any specified fixture, including LM-79 Test reports, IES Files, and CRI/CCT measurements. See Sensolighting.com for more information.

\*Full photometric Reports and IES files available for every configuration

#### **Color Metrics**

TM 30-15

Our clients deserve the best information possible about their lighting choices. That's why Senso has invested in the Illuminating Engineering Society (IES) TM 30-15, a new system that measures an LED light source's color rendering properties. Using Senso's state-of-the-art goniophotometer, this method identifies the optimal light source for your project and helps evaluate the trade-offs between efficacy and color rendering. Senso can provide TM 30-15 data for all of our products.

\*Full Color Metric Info Available at Sensolighting.com

#### LED Module Performance

Output: Up to 88 lumen/Watt

Efficacy: Color consistency within a 3-MacAdam Ellipse

**CCT:** 2500K - 6500K

Color Rendering: 90+ CRI

Min. R Values: R9-60 Rf-90 R9-100

## Driver and Power Consumption

**Dimming:** 1% dimming standard with 0.1% option

Casambi wireless control available

Ripple: Industry leading Low ripple

**Efficiency:** Power Factor > 0.9

Efficiency over 85% Class 2 output for safety

Installation: Remote mounted

Lumen Option	700lm	1000lm	1500lm	2000lm	3000lm
Fixture Wattage	7.5W	10.2W	14W	24.9W	35.9W
Delivered Lumen	641lm	900lm	1208lm	1882lm	2938lm

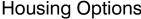






## ASTERIA 2

# RECESSED ADJUSTABLE LED DOWNLIGHT Housing Options





#### Standard Senso Housing - 910 Dimension 11.5" 2.0" [292.1mm] [50.8mm] 1.75" 00 [44.5mm] 4.0" 9.0" [110mm] [229mm]

#### Included

Unless specified otherwise, this is provided as standard

Bar hanger •

Security wire

Length: from 14-3/16" to 26"

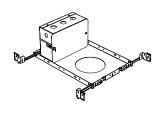
Driver with enclosure

Galvanized steel enclosure Flexible aircraft cable, 12" long

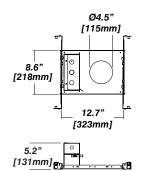
Easy to clip snap body included

(A) laying on top of ceiling. (B) mounted to the bar hanger and fixed to the ceiling. (C) remote from the fixture, with the bar hanger still used if desired to secure the fixture

#### New Construction - 915



#### Dimension



#### Included

[41mm]

Plaster Frame

Galvanized steel construction with precise cut-out

Bar hanger •

Length: from 14-3/16" to 26"

Security wire •

Flexible aircraft cable, 12" long

Easy to clip snap body included







<sup>\*</sup> driver can be installed either: