





Leto 2 - Recessed Down Light with Acrylic Trim. Leto 2, a square recessed LED fixture with design flare, incorporates both design and functionality. Its small round aperture permits refined glare control and precision light distribution.

# **Ordering Code**

Fix	xture	675					
		1	2	3	4	5	6
Dr	river		675				
		1	2	3	4	5	6

# **Product Specifications**

**SAMPLE:** Fixture 675 - A90 - 618 - 27 - 07 - 01 | Driver 910 - 675 - STD - 120 - A90 - 07

1 - Model	2 - LED	3 - Reflector	4 - CCT	5 - Lumen		6 - Finish		1 - Housing Style	
<b>675</b> · Leto 2	<b>A90</b> • 93+ CRI Accuracy	618 · 18° 630 · 30° 645 · 45° 660 · 60°	25 · 2500K 27 · 2700K 30 · 3000K 35 · 3500K 40 · 4000K 65 · 6500K	07 · 700 (6.1 10 · 1000 (9. 15 · 1500 (1. 20 · 2000 (1. 30 · 3000 (2.	.1W) 4W) 9.8W)	01 · W 02 · BI 08 · Si XX · C	lack	910 · Remote 915 · New Construction	
2 - Model	3 - Driver	Dim Level		Dim Level	4 - Volt	tage	5 - LED	6 - Lumen	
<b>675</b> · Leto 2	STD · Non Dimming LCS · 0 - 10 Volt Protocol DIM · Phase''  ELDOLC · EldoLED 0 - 10 Volt DALI · Dali Protocol	1% <b>LU</b> 1% 0.1%	UTES - Hilume Ecodigital IT2W - 2 Wire for phase* DMX - SENSO EMG - Emergency Driver SMB - Casambi Wireless		120 · 1 277 · 2 347 · 3	277V	Same as Fixture	Same as Fixture	

<sup>\*1 120</sup>V only

Project : Quantity :	
Type : Notes :	

<sup>\*2</sup> Requires remote housing

<sup>\*3</sup> Specified separately

<sup>\*4</sup> Not available with ELDO, Lutron or DMX



### **Photometrics**

Senso's in-house photometric testing ensures that our lighting design can match your needs precisely. Our Goniophotometer and testing lab produces on-demand photometry files based on any specified fixture, including LM-79 Test reports, IES Files, and CRI/CCT measurements. See Sensolighting.com for more information.

\*Full photometric Reports and IES files available for every configuration

## **Color Metrics**

TM 30-15

Our clients deserve the best information possible about their lighting choices. That's why Senso has invested in the Illuminating Engineering Society (IES) TM 30-15, a new system that measures an LED light source's color rendering properties. Using Senso's state-of-the-art goniophotometer, this method identifies the optimal light source for your project and helps evaluate the trade-offs between efficacy and color rendering. Senso can provide TM 30-15 data for all of our products.

\*Full Color Metric Info Available at Sensolighting.com

#### **LED Module Performance**

Output: Up to 109 lumen/Watt

Efficacy: Color consistency within a 3-MacAdam Ellipse

**CCT:** 2500K - 6500K

Color Rendering: 93+ CRI

Min. R Values: R9 - 60 Rf - 90 Rg - 100

# **Driver and Power Consumption**

**Dimming:** 1% dimming standard with 0.1% option

Casambi wireless control available

Ripple: Industry leading Low ripple

Efficiency: Power Factor > 0.9

Efficiency over 85%

Class 2 output for safety

Installation: Remote mounted

Lumen Option	700lm	1000lm	1500lm	2000lm	3000lm
Fixture Wattage	6.1W	9.1W	14W	19.8W	29.4W
Delivered Lumen	664lm	984lm	1478lm	2021lm	3027lm

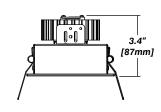
#### Installation

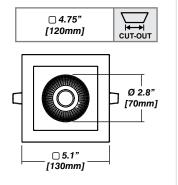
- · For new and retrofit installations
- · Holds in place with two spring clips
- Simple connection between fixture and driver via guick connect
- Available in wet rated version.

## Construction / Finish

- Custom finishes are available
- · Cast Aluminum Trim and Steel Casing
- Made in Canada

#### **Dimensions**





#### Reflector

#### **Faceted Reflector**

Senso metal spun reflectors for function, low glare and efficiency



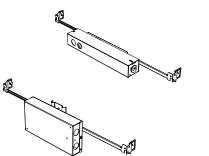


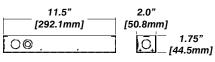




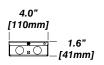
## Standard Senso Housing - 910

#### Dimension









#### Included

Unless specified otherwise, this is provided as standard

Bar hanger • Length: from 14-3/16" to 26"

Driver with enclosure • Galvanized steel enclosure

> Security wire Flexible aircraft cable, 12" long

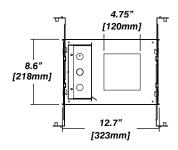
> > Easy to clip snap body included

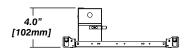
\* driver can be installed either:

(A) laying on top of ceiling. (B) mounted to the bar hanger and fixed to the ceiling. (C) remote from the fixture, with the bar hanger still used if desired to secure the fixture

## New Construction - 915

## Dimension





#### Included

Plaster Frame

Galvanized steel construction with cut-out to

Bar hanger •

Length: from 14-3/16" to 26"

Security wire

Flexible aircraft cable, 12" long

Easy to clip snap body included





